

PARQUET





YOUR INTERIOR CHANGES OVER THE YEARS

OUR PARQUET IS ALWAYS LIKE NEW



Get inspired	7	Outside beauty perfected for inside performance	8	
		Quick-Step's five trends to watch	14	
Discover	17	Details make all the difference	18	
		Choose your Parquet floor	20	

Collection 25

Massimo		26
Imperio		27
Palazzo		28
Castello		32
Compact Grande	NEW	34
Compact		36
Variano		38
Intenso		39
Disegno	NEW	40

Installation	43	Easy installation	44
		Finish in style	46
		Worry-free maintenance	52
		Setting the stage for sustainability	54






Outside beauty perfected for inside performance

"Quick-Step sets a new standard for wood floors by combining natural, authentic beauty and next-level performance. The result is a floor designed to be admired and enjoyed for life."

JOYCE VAN WAELEGHEM, CHIEF DESIGNER AT QUICK-STEP





Joyce Van Waeleghem, Chief designer at Quick-step



BRINGING NATURE HOME

"More than ever, home is the place where we can unwind and be ourselves. By bringing nature into our homes – in the form of plants and other materials like wood and stone – we can create a stress-free and cosy atmosphere. More and more, we strive to dissolve the boundaries between the inside and outside."

AUTHENTICITY, IMPROVED

"This explains why parquet flooring has become more popular over the past few years. When it comes to adding a touch of nature to your home, nothing beats a wood floor. Because every plank is unique, the sense of authenticity is immediately apparent. On top of that, a wood floor is a smart investment; it immediately increases the value of your property."

"To make the natural beauty of our floors stand out even more, Quick-Step combines unique colour tones and finishes with specific gloss levels. Intense, warm tones are enhanced with soft but clearly present textures to further liven up your floor."

"A QUICK-STEP PARQUET FLOOR COMBINES NATURAL BEAUTY WITH NEXT-LEVEL PERFORMANCE AND INCREASES THE VALUE OF YOUR PROPERTY." "THANKS TO RECENT TECHNOLOGICAL IMPROVEMENTS, YOU'LL BE ABLE TO SAVOUR YOUR AUTHENTIC WOOD FLOOR FOR MUCH LONGER, WITHOUT HAVING TO WORRY."



Wood for life


Parquet with Wood for Life

WOOD FOR LIFE

PARQUET FLOORS DESIGNED TO RESIST

"A parquet floor is an eye-catcher in any interior, but it is also said to be difficult to keep clean and in good condition over the years. Thanks to our recent technological improvements, it's now possible to enjoy your parquet floor for life."

"To ensure that your floor stands the test of time, every plank has been treated to deal with messy situations – from muddy shoes and paws to spilled food and drinks. The treatment also makes cleaning and maintaining your floor easier than ever. As a result, you'll be able to savour your authentic wood floor for much longer, without having to worry."




"NOW, YOU CAN HAVE AN AUTHENTIC PARQUET FLOOR WITHOUT ANY OF THE CONCERNS THAT COME WITH IT."

WORRY-FREE AUTHENTICITY

"Nowadays, parquet floors with distinct, four-sided bevels, matt finishes and pronounced textures and pores are becoming more popular. However, these floors are also much more sensitive to dirt and stains. That's why we developed a solution."

"Matt finishes, deep textures and structures make it difficult to protect all the pores, small cracks and other structures in the wood. This causes moisture to be absorbed and fine dirt and dust particles to get trapped in the texture. Over time, these particles can make your floor look dirty – even after cleaning. Another well-known issue is water or other liquids soaking through the edges of the planks. This results in a stain that can eventually turn black and even mouldy when left uncared for. When that happens, the only solution is to renew the floor, which takes time and is expensive."

"To prevent this from happening, we developed a new varnish technology that keeps your floor looking beautifully natural. This improved protection lets you remove dirt and moisture faster and easier than ever and makes sure it doesn't seep into the wood. This means a floor that will look as good in ten years as it did on the day it was installed. With this technological improvement, Quick-Step sets a new standard in parquet flooring. Now, you can have an authentic parquet floor without any of the concerns that come with it."



Quick-Step's five trends to watch

"Beauty and authenticity: these are the things that come to mind when we think about parquet flooring. While this classic never goes out of style, a couple of key trends are emerging. The common theme? A passion for nature and all its uniqueness."

JOYCE VAN WAELEGHEM, CHIEF DESIGNER AT QUICK-STEP



PATTERNS

Herringbone and chevron patterns are parquet classics that are making their way into modern interiors. They add a playful touch and can turn any room into an eye-catcher. Disegno - Creamy oak extra matt - DIS4856S



CONNECT WITH NATURE

Dissolve the boundaries between inside and outside; invite the natural world into your home with plants and flowers or natural shapes and colours. Replace perfection with authenticity and welcome green, in all its dimensions, with open arms. Here, the natural beauty of a wooden floor can truly shine. Palazzo - Warm natural oak extra matt - PAL5237S 14



SOFTNESS AND TACTILITY


Our homes are where we can truly be ourselves. Soft materials and pastel colours create a peaceful atmosphere and help us recharge for the day ahead. To add some originality, you can complement your pastel hues with a contrasting colour or a brighter hue.

Imperio - Grain oak extra matt - IMP3790S

WARM NEUTRALS

Neutral colour palettes with their chic, smart and stylish vibe, dominate the modern home. Want to create even more cosiness? Then go for caramel and light, earthy colours. Compact Grande - Light chestnut oak extra matt -COMG5113





REFINED LUXURY

Quality materials like nature stone and marble add sophistication and luxury to your room without being too obvious. Combine them with a premium oak floor for an extra-luxurious touch.

Palazzo - Midnight oak oiled - PAL3889S





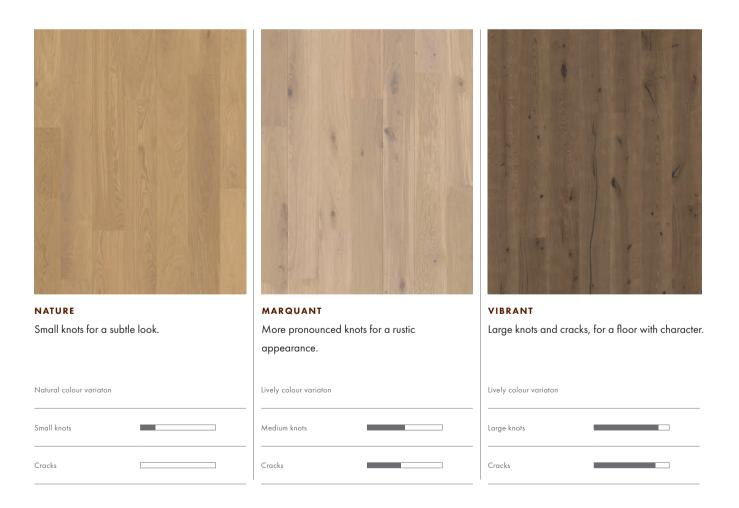
BEAUTY COMES IN MANY SIZES

Details make all the difference

The beauty of nature lies in its variety and detail, and that is exactly what the Quick-Step Parquet range offers as well. By choosing Quick-Step, you're inviting nature into your home to create a unique, authentic look. Thanks to our highly resistant lacquered and oiled floors, you'll be able to enjoy your parquet floor for years to come, without having to worry.

1. Grading

Our grading system sorts our floors into three different categories: nature, marquant and vibrant. Although each plank is unique, it gives you an idea of the overall look of your floor.



2. Treatment

Craftsmanship allows us to add extra texture to our wood floors and create a wide range of styles.

(DEEP) BRUSHED

Brushing accentuates the natural grain structure of the wood plank and adds depth.



NATURAL KNOTS

Knots are a natural part of wood and emphasize its liveliness. By incorporating knots with a subtle sunken surface, we accentuate the authentic look of our floors, creating more depth as well as an aged look.



RECLAIMED LOOK

Some of our pattern floors have a reclaimed look marked by handsanded surfaces with subtle saw cuts, height differences and gaps.

DESIGN COLOURS

By using different treatment techniques such as fuming and reactive staining, each plank has an intense and unique colour.





3. Finishing

All Quick-Step Parquet floors are prefinished, which means no oiling or lacquering is needed right after installation. This protection ensures that your parquet floor will look the same even after years of use.

WOOD FOR LIFE
/
SEE PAGE 10

LACQUERED PARQUET

Quick-Step's high-quality lacquer ensures your parquet floor is perfectly protected from dirt and wear damage, keeping your floor looking flawless for many years to come.



- Seven layers of protective lacquer.
- Highly scratch and wear resistant.
- Improved protective layer that keeps your floor's surface and bevel beautiful, even after years of use.

Extra matt finish	
Matt finish	<u> </u>

OILED PARQUET

Thanks to our maintenance products, Quick-Step's oiled floors still look beautiful many years after they were installed.



- Two layers of high-quality oil.
- Brings out the authenticity of real wood.
- Can be renewed, repaired and kept pristine for years to come with Quick-Step maintenance products. More info on page 52.

Extra matt oiled finish	\$ ⁺
Oiled finish	\$

Choose your Parquet floor



Massimo

Dimensions:

Thickness:

14 mm

Pack:

Bevels:

4~

Warranty:

Build-up:

SPRUCE

Click system:

4 planks = 2.496 m²

Lifetime & 10 year Wood for Life*

240 x 26 cm

The longest and widest plank in the collection for a luxurious look.

Imperio A perfectly balanced large plank.

Palazzo

Dimensions:

A wide plank that adds warmth and character to any room.

220 x 22 cm

Thickness:

14 mm

Pack:

4 planks = 1.936 m²

Lifetime & 10 year Wood for Life*

SPRŲCE.

182 x 19 cm Thickness: 14 mm Pack: 6 planks = 2.075 m² Bevels: 2~/4~ Warranty: Lifetime & 10 year Wood for Life* Build-up: \$PRŲCE

Click system:



20

Bevels:

Dimensions:

4~

Warranty:

Build-up:

Click system:



Castello

A narrow plank with an elegant appearance.

Dimensions:

182 x 14.5 cm

Thickness:

14 mm

Pack:

6 planks = 1.583 m²

Bevels:

2~

Warranty:

Lifetime & 10 year Wood for Life*

Build-up:

SPRUCE

Click system:



PARQUET COMPOSITION

Oiled/lacquered finishing

Oak face layer

Spruce/HDF core

Veneer backing

NEW

Compact Grande

This wide plank has a high-density fibre core. Paired with a relative thinness of 12.5 mm, it is perfect for renovations or projects with underfloor heating.

Dimensions: **182 x 19 cm**

Thickness: **12.5 mm** Pack: **6 planks = 2.075 m²** Bevels: **2 √** Warranty: Lifetime & 10 year Wood for Life*

Build-up:

HDF

Click system:





Let us guide you to the perfect floor

ENTER THE FLOOREXPLORER

With so many flooring options to choose from, making the right decision can be a challenge. With our online FloorExplorer, we'll guide you to a selection of floors that match your personal needs and style in just a few steps. Give it a try!

www.quick-step.com

Compact

Due to its high-density fibre core and relative thinness, this is the ideal floor for renovation projects, particularly if underfloor heating is involved

Dimensions:

182 x 14.5 cm

Thickness:

12.5 mm

Pack:

6 planks = 1.583 m²

Bevels

2~/4~

Warranty:

Lifetime & 10 year Wood for Life*

Build-up:

Click system:



* Conditions: www.quick-step.com



Variano

Worn edges that create subtle height differences, cracked knots, saw cut structures and variation in colour and dimension give this floor a unique character.

Dimensions:	
220 x 19 cm	
Thickness:	_
14 mm	
Pack:	
6 planks = 2.508 m²	
Bevels:	
0	
Warranty:	
Lifetime	
Build-up:	
Click system:	

Intenso

The dynamic and eye-catching chevron pattern is back in style – and easier and faster to install than ever. This collection embraces worn edges and cracked knots, giving the floor an aged look.

Dimensions: 105 x 31 cm right left Thickness: 14 mm Pack: 4 planks = 1.302 m² (2 left and 2 right in one box) Bevels: 0 Warranty: Lifetime Build-up:

Click system:



NEW

Disegno

This wood floor makes the herringbone pattern easy to install. It even lets you get creative through two possible installation patterns.

Dir	nensions:
58	x 14.5 cm
Thi	ckness:
14	mm
Pa	:k:
12	planks = 1.009 m²
Bev	vels:
4 -	\sim
Wo	arranty:
Lif	etime & 10 year Wood for Life*
Bui	ld-up:
	SPRUCE IIIIII
Cli	ck system:





PARQUET COLLECTION 2020

Massimo

SIZE 240 x 26 cm x 14 mm

The longest and widest plank in the collection for a luxurious look.



See p. 18 for more information about Vibrant, Nature or Marquant. Find out more about Wood for Life on p. 19.

Please note: the illustrated patterns and colours are only an image and not a full overview of all the different nuances of a wood floor. For a representative view of the surface structure and variation of a plank, take a look at the big samples on the display and ask your dealer for more advice.

4 BEVELS \sim



WHITE DAISY OAK EXTRA MATT

MA\$51025	VIBRANT



CAPPUCCINO BLONDE OAK EXTRA MATT

MAS3566S	VIBRANT	
````` © <u>`</u> `		



WINTER STORM OAK EXTRA MATT OILED

MAS35	639	5		VIBRANT
AZANNIK	0		\$⁺	



DARK CHOCOLATE OAK EXTRA MATT OILED

MAS3564S	VIBRANT

Imperio

SIZE 220 x 22 cm x 14 mm

A perfectly balanced large plank.

4 BEVELS \sim



ANGELIC WHITE OAK EXTRA MATT

IMP5105S	MARQUANT
©`	



EVEREST WHITE OAK EXTRA MATT IMP37935 VIBRANT

مس © <u>م</u>



GENUINE OAK EXTRA MATT

IMP37925	VIBRANT
- (0	



NOUGAT OAK OILED

IMP16265	VIBRANT
() 🐳 ()	



LIGHT ROYAL OAK OILED

IMP51035	MARQUANT
-= 🛛 🛪 💧	



DARK CHESTNUT OAK EXTRA MATT

IMP5104S	MARQUANT
©`	



GRAIN OAK EXTRA MATT

IMP37905	VIBRANT
0 ⁺	



CARAMEL OAK OILED

IMP16255	VIBRANT

Palazzo

SIZE 182 x 19 cm x 14 mm

WOOD FOR LIFE \rightarrow

A wide plank that adds warmth and character to any room.

2 BEVELS \sim



NATURE

PAL5106S





POLAR OAK MATT

PAL13405	NATURE

OAT FLAKE WHITE OAK OILED

PAL389	15	MARQUANT
\$		



REFINED OAK EXTRA MATT

PAL30955	NATURE



PURE OAK EXTRA MATT

MARQUANT

PAL3100S



FROSTED OAK OILED

PAL30925	NATURE
* \$	



NATURE

HONEY OAK OILED

PAL14725

٩



NATURAL HERITAGE OAK MATT

MARQUANT

PAL13385

16			
	5740		
1.5.00.5.00			
S P			
No MA			

GINGER BREAD OAK EXTRA MATT

PAL38885	NATURE	



Find the floor that matches your personal needs and style with our FloorExplorer at www.quick-step.com

4 BEVELS \sim



FROZEN OAK EXTRA MATT



ALMOND WHITE OAK OILED



LIME OAK EXTRA MATT

PAL35625	VIBRANT
<u>م</u>	

PAL3014S	MARQUANT
1	





WARM NATURAL OAK EXTRA MATT

MARQUANT

PAL5237S

-**--** 🔕 🐳 🗠

1. 2 B 11	14 03			
ALC: PREID				
T WHERE				
The Marine	11 39		M	
and the second second				
and the second second				
A CONTRACTOR OF				
Children and				
A REAL PROPERTY.		1		
10 million				
- TOPAL -	-	10- 11		
and the second second		1		
		- Pall	11/13/5	
S Mr. Lances		1		
			100	

CONCRETE OAK OILED

PAL3795S			VIBRANT
	.	4	



BLUE MOUNTAIN OAK OILED

PAL3094	6	VIBRANT	
0 ;	× 0		





LATTE OAK OILED



SUNSET OAK EXTRA MATT



CINNAMON OAK EXTRA MATT




PAL38	85S		VIBRANT
KWIII	0	\$ ⁺	

PAL38935	VIBRANT
~~	

PAL30965	VIBRANT
	*

PAL388	3 9 5		VIBRANT
AZUAR	0	4	



See p. 18 for more information about Vibrant, Nature or Marquant.

Find out more about Wood for Life on p. 19.

Castello

SIZE 182 x 14.5 cm x 14 mm

WOOD FOR LIFE \rightarrow

A narrow plank with an elegant appearance.





CAS13405	NATURE
<u>~</u> <u>~</u>	



PURE OAK MATT

CAS13415	NATURE
- <u> </u>	



RAW OAK EXTRA MATT

0	CAS5108S	VIBRANT
-	ن ه -	



VIVID GREY OAK EXTRA MATT

CAS5107S	NATURE



HONEY OAK OILED





NATURAL HERITAGE OAK MATT

CAS13385	MARQUANT
<u> </u>	



HAVANA SMOKED OAK MATT



BARREL BROWN OAK OILED



CAPPUCCINO OAK OILED



CAS1354S NATURE

CAS38	97S		MARQUANT
KAWIR	0	4	

CAS1478S	MARQUANT
-= 🕷 🐧	

COFFEE	RROWN	OAK MATT
COLLER	DROTTIN	OAK MALL

CA\$13525	NATURE	
- <u> </u>		



See p. 18 for more information about Vibrant, Nature or Marquant.

Find out more about Wood for Life on p. 19.

NEW Compact Grande

SIZE 182 x 19 cm x 12.5 mm

This wide plank has a high-density fibre core. Paired with a relative thinness of 12.5 mm, it is perfect for renovations or projects with underfloor heating.

2 BEVELS \sim



WINTRY FOREST OAK EXTRA MATT

COMG3854 MARQUANT



DESERT OAK EXTRA MATT

COMG5111	VIBRANT

H.S.		
NY I		

LIGHT CHESTNUT OAK EXTRA MATT

COMG5113	NATURE	
<u> </u>		



LIGHT STORM OAK EXTRA MATT

COMG5110	MARQUANT



COTTON GREY OAK EXTRA MATT

COMG5112	VIBRANT

Find out more about Wood for Life on p. 19.



Compact

SIZE 182 x 14.5 cm x 12.5 mm



Due to its high-density fibre core and relative thinness, this is the ideal floor for renovation projects, particularly if underfloor heating is involved.

2 BEVELS \sim



OAK HIMALAYAN WHITE EXTRA MATT

COM3098	MARQUANT
- <u></u>	



OAK COTTON WHITE MATT

MARQUANT

COM1451

4



OAK PURE EXTRA MATT

COM3100	MARQUANT
<u>-</u> ⁺	



OAK NATURAL MATT

COM1450	MARQUANT
-	



LIGHT CHESTNUT OAK EXTRA MATT

COM5113	NATURE
<u> </u>	



CAMBRIDGE BROWN OAK EXTRA MATT

COM5109	NATURE
- <u> </u>	

37 Compact

4 BEVELS 🗸



COUNTRY RAW OAK EXTRA MATT

COM3097	VIBRANT
∽ `@⁺	



DUSK OAK OILED

COM3899	VIBRANT
-= 🛛 🐳 🐧	



NUTMEG OAK OILED

сомз	898		VIBRANT
AZAARA	0	\$	



See p. 18 for more information about Vibrant, Nature or Marquant.

Find out more about Wood for Life on p. 19.

Variano

SIZE 220 x 19 cm x 14 mm

Worn edges that create subtle height differences, cracked knots, saw cut structures and variation in colour and dimension give this floor a unique character.



O BEVELS



PACIFIC OAK EXTRA MATT

VAR5114S	MARQUANT
- © 🤿 🗠	



DYNAMIC RAW OAK EXTRA MATT

VAR31025	MARQUANT
© 🧇 🖵	



CHAMPAGNE BRUT OAK OILED





ROYAL GREY OAK OILED

VAF	163	15		MARQUANT
- 800	0	۹	\$	

Intenso

SIZE 105 x 31 cm x 14 mm

The dynamic and eye-catching chevron pattern is back in style – and easier and faster to install than ever. This collection embraces worn edges and cracked knots, giving the floor an aged look.

O BEVELS



ECLIPSE OAK OILED

TRADITIONAL OAK OILED

INT3903					VIBRANT
-	0	9	.	٨	

INTS	390	2		VIBRANT
-	0	۲	4	



The Variano and Intenso ranges are unique Quick-Step creations. These floors are made up of small wooden boards with different lengths, widths and textures that are hand-picked and manually put together like a puzzle, creating splendid eye-catchers with a distinct reclaimed look. These small planks ensure every part of the tree is used. At Quick-Step, nothing goes to waste.

Variano Intenso

NEW Disegno

SIZE 58 x 14.5 cm x 14 mm



This wood floor makes the herringbone pattern easy to install. It even lets you get creative through two possible installation patterns.

4 BEVELS \sim



CREAMY OAK EXTRA MATT

DIS4856S	NATURE
<u> </u>	



NATURE

DIS51155



CINNAMON RAW OAK EXTRA MATT

DIS4979S	NATURE



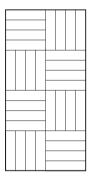
See p. 18 for more information about Vibrant, Nature or Marquant.

Find out more about Wood for Life on p. 19.





1 FLOOR 2 INSTALLATION PATTERNS





EVERYTHING YOU NEED FOR A PERFECT FLOORING EXPERIENCI

Easy installation

Floating or glued down: the choice is yours

When laying your new Quick-Step Parquet floor, you can opt for floating or glued-down installation. For floating installation, picking the right underlay is an absolute must, as it will have a major impact on the final look, quality and comfort of your floor. You can also opt for the 'glued-down' method. In that case, all you need is our Quick-Step Parquet Glue.

Quick•Step[®] underlays

For a floating installation, choosing the right underlay is key. Quick-Step's easy-to-install underlays provide a stable base for the Uniclic[®] and Uniclic[®] Multifit systems. They also:

- level the subfloor and smooth out small irregularities;
- provide excellent acoustic insulation and reduce creaking noises;
- are compatible with traditional underfloor heating and/or cooling.



SILENT WALK Thickness: 2 mm Roll: 7 m²

The ideal underlay for rooms with heavy traffic (living room, hallway, etc.). Offers optimal noise reduction and the best efficiency with floor heating.



UNISOUND Thickness: 2 mm

Roll: 15 m²

Great all-round underlay for rooms with frequent traffic (living room, hallway, kitchen, etc.).



BASIC PLUS Thickness: 2 mm Roll: 15 m²/60 m² Good all-round underlay for rooms with less traffic (attic, home office, etc.).



Thickness: 2 mm

Ideal noise-reducing underlay for upper floor rooms and apartments.

Roll: 15 m²

QSUDLTL9

THERMOLEVEL

Thickness: 5 mm

Box: 9 m²

Ideal for irregular subfloors. Provides additional insulation. Not compatible with floor heating.

Glued-down installation

If you prefer a glue-down installation, we suggest using dedicated Quick-Step Parquet Glue for the best results. The benefits of a glued-down floor:

- reflected walking sound is reduced to a minimum;
- maximum adhesion, even in humid conditions;
- allows your floor to breathe and expand with temperature variations;
- maximises your return with floor heating systems.



PARQUET GLUE



PARQUET TROWEL For a perfect glue distribution.

Installation tools





ADHESIVE TAPE

Roll: 50 m

Tape the seams between the sheets of underlay together for a moisture-proof underlay installation.



INSTALLATION SET

Tapping block: to easily click planks together. Cramp iron: to click planks together in hard-to-reach places. Spacers: to provide an expansion joint (8 to 12 mm) between walls and floor.

Finish in style

Why choose Quick.Step[®] skirtings and profiles?

PERFECTLY MATCHING COLOURS

Our skirtings and profiles perfectly match the colour of every floor.

REAL VENEER SURFACE

An authentic wood experience in the entire room.

QUICK·STEP® WARRANTY

They come with the same warranty as the floors.

Skirtings



PARQUET SKIRTING 240 x 1.6 x 8 cm Installation method: One4All Glue or Track





SCOTIA 240 x 1.7 x 1.7 cm Installation method: One4All Glue

Paintable skirtings

Paintable skirtings with Incizo® technology are easily cut to fit the desired height (thanks to the pre-cuts). Once they are fitted, you can paint them or just leave white.







OVOLO PAINTABLE SKIRTING

240 x 1.6 x 16 cm Installation method: One4All Glue

Can be used in two shapes for more decorative freedom.

Adjustable in height (use the included Incizo[®] knife): 5 heights possible between 2.5 cm and 13.4 cm.





SHAPE 1



OGEE PAINTABLE SKIRTING

240 x 1.6 x 16 cm Installation method: One4All Glue

Can be used in two shapes for more decorative freedom.

Adjustable in height (use the included Incizo® knife): 4 heights possible between 2 cm and 14 cm.



PAINTABLE SKIRTING

240 x 1.4 x 4 cm Installation method: One4All Glue

Also available in a flexible version (QSFLEXSKR) to finish your entire space in the same style.



FLEXIBLE PAINTABLE SKIRTING 1.4 x 4 cm Installation method: high tack hybrid adhesive Can be cut to the desired length.



COVER PAINTABLE SKIRTING

240 x 1.6 x 12.9 cm Installation method: One4All Glue

Adjustable in height: 4 heights possible between 6.8 cm and 12.9 cm.

Installation tools for skirtings

QSGLUE290



290 ml



One tube glues 15 m of skirting.



TRACK 240 x 0.8 x 2.7 cm

Secure the track to the wall with screws or the One4All glue and click the skirtings in place.

Finishing tools

QSKIT(-)



кіт

310 ml

Fill up the space between skirtings and floor. Available in matching colours.


Average usage: 1 tube per 30 m² room.



PIPE COVERS

2 pcs/pack

Properly finish pipes and heating elements. Available in inside diameter size 15 mm and 22 mm.



Finish your floor with our skirtings and ${\rm Incizo}^{\otimes}$ profile, available in perfectly matching colours.

Profiles

Incizo[®] profile: 1 profile, 5 applications

Quick-Step's Incizo® profile is a multifunctional finishing tool that can be used to finish your floor and stairs in matching colours. Simply cut the Incizo® basic profile to desired shape with the supplied Incizo® knife.

INCIZO® PROFILE

215 x 5.4 x 1.7 cm Contents: 1 Incizo® profile, 1 Incizo® knife, 1 plastic rail.

APPLICATION 1

Connect two floors of different heights.





APPLICATION 2

Connect two floors of the same height.





APPLICATION 3

Finish your floor along walls or windows.





APPLICATION 4

Create a nice transition between your parquet floor and other flooring types.





APPLICATION 5

The Incizo® profile also allows you to finish your stairs in the flooring of your choice. For this application you need the Incizo® profile and an aluminium sub-profile.



INCIZO® ALUMINIUM SUB-PROFILE FOR STAIRS

215 x 7.35 x 1.9 cm



Worry-free maintenance

EASY MAINTENANCE FOR MAXIMUM VALUE

Quick-Step cleaning products are specifically developed for our floors. They cleanse the surface thoroughly and safeguard its original appearance to maximise that 'new floor' experience. For detailed maintenance instructions, visit www.quick-step.com

Maintenance

QSCLEANING2500



CLEANING PRODUCT 2.5 L Average usage: 37 cleaning sessions. QSCLEANING1000



CLEANING PRODUCT 1L Average usage: 15 cleaning sessions.



CLEANING KIT

Mop holder with water tank and handy lever to easily moisten and mop your floor. Also includes a cleanable microfibre mop and one litre of Quick-Step cleaning product.



CLEANABLE MICROFIBRE MOP



REPAIR KIT

Easily repair light damage in the original colour. It assures that your floor is protected again. Find detailed instructions at www.quick-step.com

Maintain your oiled parquet floor



OIL CARE 1 L

Protects your oiled Parquet floor and prevents it from drying out and losing its gloss. Apply with a damp cloth every 4 cleaning sessions. QSWMAINTOILN QSWMAINTOILW

MAINTENANCE OIL 1 L

White/transparent. Protects the matt finish of your oiled Parquet floor and yearly repairs minor damage. Average usage: 1 L/75 m². To pick the right maintenance oil for your floor, please consult with your dealer.



Setting the stage for sustainability

Everyday, UNILIN-the company behind Quick-Step-pushes the boundaries of what it means to be a flooring brand. Apart from making our floors as beautiful and enduring as possible, we also strive to make them as sustainable as possible, and to minimise our ecological impact in every way we can. Just like you, we are convinced that a world of beauty is a world where we respect and treasure our natural resources.

"Sustainability has become indispensable for doing business. That's why we strive to make our floors as sustainable as possible."

TINO MULLE, CHIEF SUSTAINABILITY OFFICER AT UNILIN

This means we're not just mindful of how we source our raw materials, but also how we provide energy for production. In many UNILIN factories, end-of-life wood waste is the primary energy source.

GETTING THE MOST OUT OF EVERY TREE

In every Parquet floor we produce, we strive to get the most out of every single tree. Our goal is to create the authentic feeling of pure oak while maintaining extremely high standards for sourcing and logging. Furthermore, by making our floors as wear resistant as possible, we aim to maximise their lifespans.



THE CREDENTIALS OF OUR FLOORING

To provide you with maximum value, Quick-Step Parquet floors adhere to the most stringent quality and sustainability labels.



PEFC

An internationally recognised label that ensures that the wood we use in our flooring comes from sustainable managed forests.





Quick • Step® is a quality product produced by UNILIN BV – division Flooring, Ooigemstraat 3, B-8710 Wielsbeke, Belgium, Europe. Product images may differ from actual product. The availability of products, or the products themselves, may change at any time without notice. Content © 2020-2021 by UNILIN BV – division Flooring. All rights reserved. The contents of this brochure may not be reproduced in whole or in part without prior written permission from the publisher. 020 001 01 - EN. Coverphoto: DIS5115S

FOLLOW US ON

f www.facebook.com/QuickStepFloors

www.youtube.com/quickstepfloor

www.pinterest.com/quickstepfloor

💟 @QuickStepFloor